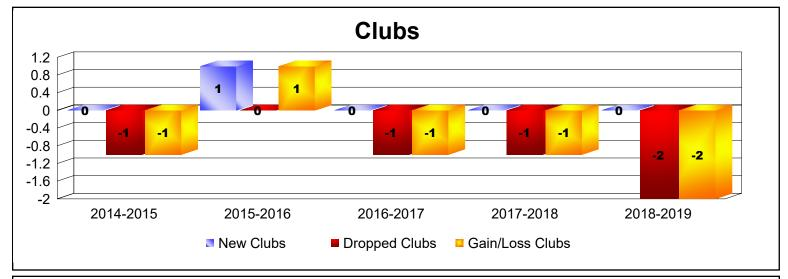
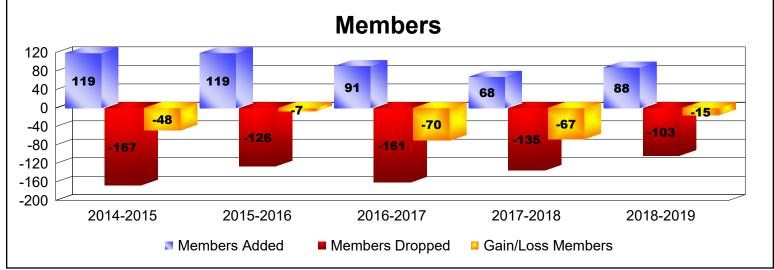
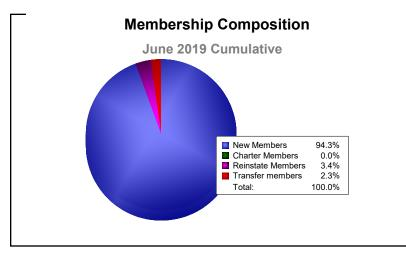
District 15

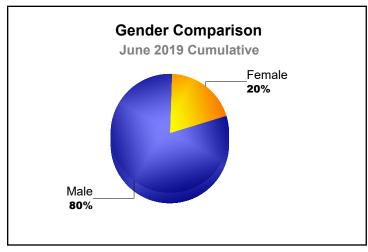
As of June 2019 Cumulative

Year	New Clubs	Dropped Clubs	Gain/ Loss Clubs	New Members	Charter Members	Reinstate Members	Transfer Members	Total Member Added	Total Members Dropped	Gain/ Loss Members
2014-2015	0	-1	-1	106	0	6	7	119	-167	-48
2015-2016	1	0	1	81	25	8	5	119	-126	-7
2016-2017	0	-1	-1	78	0	12	1	91	-161	-70
2017-2018	0	-1	-1	64	0	1	3	68	-135	-67
2018-2019	0	-2	-2	83	0	3	2	88	-103	-15
Average	0	-1	-1	82	5	6	4	97	-138	-41









MBR0065 Page 1 of 1 10/23/2019 1:29:16PM